

Key Configuration and Utilization Decisions in Epic

>>>>>

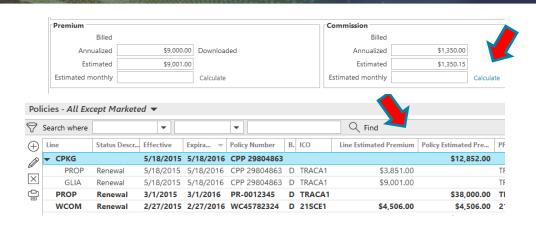
John Warn

Learning Objectives

- Epic Premium Fields
- Key Configuration Areas
 - > Transactions
 - > Interface
 - > Policy Types
 - > Activities
 - > Attachment Folders
- Account, User & Workflow Utilization Decisions

Epic Premium Fields

- Policy and Line
- > Billed
 - Cannot edit
 - Updated by invoicing if configured
 - including DBCD and ADI
- > Annualized
 - Calculated field
 - Can restrict from editing
 - Invoicing if configured
- > Estimated
 - Can be manually entered
 - Can be updated by download at policy, line or both
 - Invoicing does not effect estimated prem.
- > Downloaded (@ Policy Only)
 - Cannot edit
 - Updated by policy download only

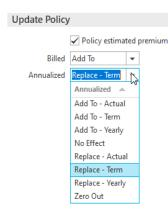


Decide where and how your premiums and commissions will be entered, updated and reported on.

Make sure those fields are visible in everyone's policy list view!

Key Configuration Areas – Transactions

- Transaction Code Configuration
 - > Can update Billed or Annualized but not Estimated
 - > Depending on invoicing @ Policy or Line
 - > Policy Estimated checkbox only defaults into transaction, not reverse.
 - > Use separate transaction codes for DB and AB.
 - > Epic 2020 added additional choices to the Annualized options to more granularly control the way this field is calculated.
 - > Applied Epic 2020 General Release Training titled "CALCULATE AND STORE ANNUALIZED PREMIUM FOR MULTI-YEAR AND SHORT-TERM POLICIES".





Key Configuration Areas - Interface

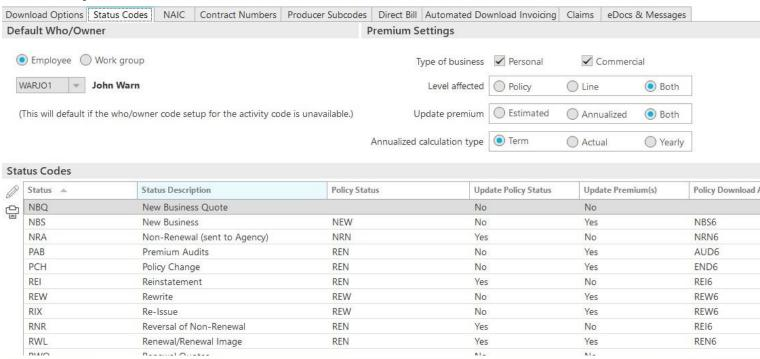
- Interface configuration
 - > Policy Download
 - Updates Downloaded Premium @ Policy, Line or Both
 - Update Premium @ Estimated, Annualized or Both
 - Option for Annualized Calculation
 - > Direct Bill & ADI
 - Can Update Premium/Commission
 - Transaction can be added to the Policy or Line
 - Updates based on transaction code configuration

These options are set for each download partner but may be copied from one to another.



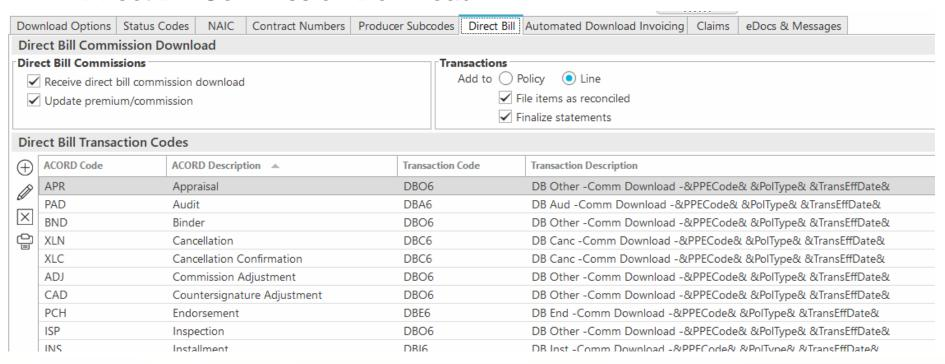
Key Configuration Areas - Interface

Policy Download



Key Configuration Areas - Interface

Direct Bill Commission Download





Configuration Cont.

- Policy Types
- Activities & Events
- Attachments
- User Defaults

Account, User & Workflow Utilization Decisions

- Naming Conventions
- Association Access
- List Views (Columns & Filters)

Utilities

- Commission/Premium Calculations
 - > Utility to roll up the Line premium and commissions into the policy fields
 - > Sums the estimated line prem. & comm. and populates the policy level estimated fields.
- Move Attachments
 - > Use to reduce or simplify Attachment Folders
 - > The Move Attachments utility enables you to move attachments in bulk to another folder that meet the selected criteria

Summary

- Before making any key configuration changes, consider the following:
 - > If there is a compelling reason to change key configuration. Consider the following prior to implementation:
 - > Discuss changes and implication with Applied Support
 - > Engage with the Applied Community & Applied Client Network Forums
 - > Test changed in a Demo or Test environment
 - > Assess security implications
 - Communicate and solicit feedback from all stakeholders
 - > Document the decision and configuration changes
 - > Access the impact of workflows and rewrite when necessary
 - > Inactivate old codes



Additional Resources

- Other Applied.Net 2020 Sessions
 - > "Applied Epic Tips & Techniques Part 2: Administration"
 - > "Expert Panel: Optimizing Applied Epic"
 - "Get the Book of Business Report You Need in Applied Epic"
- Epic Help (F1)
 - > "Premium Fields: Definitions and Calculations"
 - > "Commission/Premium Calculations Configuration"
- Applied Client Network Webinars
 - "Configuring Applied Epic for Consistency and Efficiency for Your Servicing Staff"
 - > "Managing Configuration in Applied Epic Operations"
- Applied Community Epic Product Webinars
 - > "Premium Fields"





Thank you!

Help to improve future Applied Net content by rating this session and completing the survey via the mobile app.